

# BAR FABRICATION



# Thoughtful Design + Unrivaled Features

Every underbar lineup is designed to meet customer needs and exceed expectations for functionality, durability, and visual appeal. Equipment is assembled at the factory, quality tested, organized into shippable sections, and labeled for installation.





Easy to work with, from installation to maintenance, and beyond...



- Pre-aligned mounting holes and bolts ensure a secure and exact fit when mounting adjacent units.
- Built-in camlocks eliminate the need for rear access when attaching or removing adjacent units.
- Innovative "C" channel backsplash provides incredible strength and rigidity.
- Open back design allows easy access for plumbing and electrical installation.



Durable - High volume bars can take a toll on bar equipment. Our equipment is constructed of sturdy, high quality stainless steel throughout, with innovative and sophisticated support systems to ensure longevity.

Interlocking, hemmed edge construction creates multiple layers of stainless steel for added strength.



**Sanitary** - Delicious drinks should only be crafted in clean working spaces.

Our one-piece backsplash, work surface, and front rail design eliminates the need for silicone sealant and provides a clean, easy to maintain workspace. You'll find radius corners on all our equipment surfaces for no-fuss, no-strain cleaning.


(Image is cut-a-way for illustrative purpose to show radius corners)



Beautiful - When you want equipment that is as stunning as it is functional, choose Glastender.

No matter the bar concept, attention to detail is the key. Details such as consistent skirt heights and 3" front rail, single and double speed rails up to 84" long, and full depth sides on end units provide a polished and refined look not to be forgotten.

Building a custom project? We even go as far as to offer dozens of standard corner drainboard models in unique shapes/sizes to increase design flexibility.



# The Cocktail Life Cycle + Bar Design



Our foundational approach to bar design where layout efficiency is maximized by aligning equipment with the steps necessary to serve cocktails without missing a beat.

There are two sets of processes - **Assembly**, in which cocktails are crafted and served, and **Disassembly**, in which cleanup takes place as glassware is brought back into the workflow cycle.















Select Glass

Add Ice Add Liquor Add Mix Ingredients

Blend, Shake, Stir, Pour Garnish Cocktail Complete Sale



Dispose

Dry Waste



Dispose Wet Waste




Wash Glass Bar capacity, venue concept, menu, existing pieces, and size constraints are all essential factors in bar design to be considered when collaborating with you on your space.

Bars designed with workflow in mind operate more efficiently and provide better customer experiences.

# **Drainboard + Glassracks**

Our drainboards offer full use of work surface and provide extensive glassware storage. The one-piece, seamless top and backsplash is easier to clean, ensuring glassware stays clean too.

We have over 41 standard corner drainboard models, in varying sizes and shapes, to accommodate an incredible variety of L-shaped, U-shaped, curved, or round bars.



# How can a drainboard play such a large role in efficiency behind the bar?









#### Level playing field

Our drainboard inserts provide a level surface for storing glassware which minimizes tipping and breaking.

#### Raise expectations

We provide a drain pan with separate perforated insert, which elevates the glassware for better air flow to reduce dry time.

#### No space wasted

Drainboard glassracks store two full glassracks and offer optional roll-out shelves.

Drainboard cabinets offer additional, flexible storage and are available in half-cabinet models.

#### Keep it clean

The perforated surface is more sanitary, so time can be used making drinks, not re-rinsing or re-washing glassware.

Cabinet shelf and floor can be easily removed for thorough cleaning.

Radius corners on interior and exterior surfaces that clean up in less time and with less effort.

#### Less run around

Removable perforated insert spans over the drain fitting for maximum glass storage, ensuring your team has sufficient glassware for serving drinks with fewer trips to restock the drainboard.

# **Ice Bins**

#### CLEAN ICE = FRESH DRINKS

#### Ice requires the same care as food served to customers.

Our ergonomic ice bins contain features that make them more sanitary during use and easier to keep clean after use.



#### Sanitary

- · Raised lip to prevent contamination when spills happen.
- ABS liner to minimize condensation which harbors bacteria.
- · Radius interior corners for easy cleaning.
- Two-piece sliding cover meets health code, opens with ease.

#### Ice Cold

- · Thermal barrier liner, direct cold plate contact and foamed-inplace insulation maximizes ice.
- · Frosters are available for longer storage capability of large format and specialty ice.

#### More Volume

· Extra deep models provide 38% more capacity than standard models in the same footprint.





# Combo Ice Bins + Soda Options

Soda, fresh juice, chilled syrups - let the fun begin!

#### Centralize and Organize

Combo ice bins offer an additional compartment for storing cocktail mix ingredients in a variety of bottle racks and wells.

#### Cohesive

Separate ice bin and bottle well compartments are combined into a single unit to minimize seams and enhance the overall appearance.

#### Operational Efficiency

Soda guns and manifolds are designed to be mounted onto ice bins or combo ice bins for efficent bartender workflow.



# Mixology Units + Blender Stations



Mixology units can feature a backsplash faucet, push-down rinser faucet, lift-out perforated plastic sink strainer, and cutting board. Models are available with a seamlessly welded dipper well for mixology tools with its own faucet and drain.



# BSA-18-RF

#### **Blender Stations**

Whether you're serving up long-time favorites such as daiquiris and margaritas, or the newest spiked milkshake and frosé, frozen cocktails are here to stay!

#### Key Features

- · Grommeted hole for a convenient, safe way to position power cords.
- · Foamed-in-place shelf for extra strength and sound deadening.
- Built-in junction box to accept duplex outlet, also offers easy access to power source.
- Radius corners for easy cleanup of splatters and spills.

# **Garnish Storage Solutions**

Garnishes add character, style, and flavor enhancement to mixed drinks. We offer storage solutions for an assortment of garnishes for your cocktail needs.


Take care of bar needs with ice chilled or non-chilled storage dispensers and refrigerated cocktail prep coolers with a cutting board and drink rail for added prep space.



Fruit, olives and herbs complete a cocktail!



CPC24
Patent Pending



## Don't turn your back on a bar full of customers.



POS cabinets can be integrated into the underbar, offering space for a cash drawer and POS monitor. Staff won't have to turn their back to the bar to run a transaction, so they can remain engaged with customers and maintain drink queues.

These units also free up essential countertop space while providing secure cabinet storage, and storage for additional cleaning supplies, carbonator, network equipment, and more.

# Wet + Dry Waste Disposal

Dry and wet waste is unavoidable, but it doesn't have to be aired for all to see. We have attractive, smart solutions for waste disposal to maintain top-notch appearance in your design.



#### **Dry Waste Disposal**

Napkins, cocktail picks and other dry waste can be disposed of discreetly. This is important when the underbar is on display in u-shaped and island bar designs.

Dry waste chutes are designed as stand-alone units or they can be mounted directly to adjacent units. The waste bin can be easily removed for emptying, and the stainless top maintains a sanitary, unified appearance.





#### Wet Waste Disposal

Dispose of ice and unfinished drink mix in wet waste sinks. As an added benefit, available options include cabinet bases, divided cabinet bases, and cabinet bases with dry waste chute.

Wet waste sink accessories include perforated plastic strainers and splash guards.

# **Wash Sinks**

### Structure, function, design.

Our sinks feature industry leading, heavy gauge stainless for unmatched durability, seamless surfaces for cleanability, perforated inserts and oversize bowls for added functionality, and a unique backsplash faucet mounting plate for easy access after plumbing.

#### Fusion Sink - Compact and Efficient

- · Combines a hand sink and wet waste sink into one!
- · Our patented, tiered design allows the upper hand sink to drain into the lower wet waste sink to help melt ice.
- · Compact design measures 12" wide by 24" deep.
- · Includes top-load soap dispenser, C-fold paper towel dispenser, right and left side splash guards, and a hot and cold water faucet.

#### FS12

#### Compartment Sinks - Wash, Rinse, and Sanitize

- · Sink bowls are extra wide for added working room and to easily accommodate a brush washer.
- · Available with integrated drainboards for additional glassware storage.
- Fabricated bowls are constructed of 16 gauge stainless, making them 2.9 times thicker than the 20 gauge drawn bowls common to the industry.

View the product catalog for a complete list of sink options and accessories.

## Glasswashers



Glastender manufactures fully automatic glasswashers to replace handwashing which saves labor, reduces breakage, and allows for more efficient bar service.


Check out the glasswasher brochures to find more information, including pricing and spec sheets, or browse online at glastender.com/product-categories/glasswashers.



# Expect More. More Flexibility. More Features.

A full list of bar fabrication products, spec sheets, manuals, and pricing can be accessed on our website at glastender.com or by scanning this code.





Love what we're doing with bar fabrication?

Check out our packaged beverage storage solutions in the Bar Refrigeration brochure.